FIND YOURSELF ALL OVER AGAIN

www.abcbuildcon.in | +91 8470930121

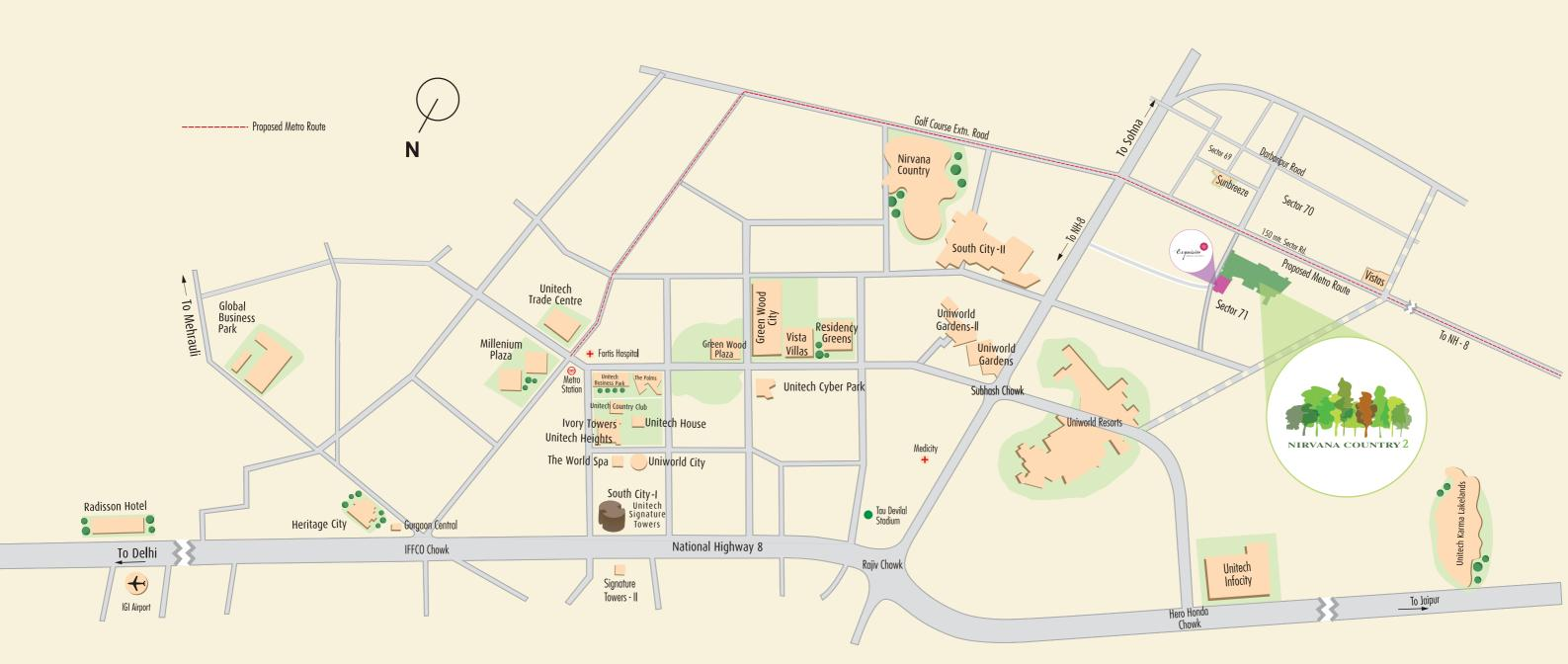


lder Grove

Alder Grove, luxurious private villas at Nirvana Country 2 give you the space you always yearned for. The exclusive lifestyle which will appeal to your finer senses. Kick-off your shoes, let your hair down, close your eyes and let your surroundings take over. Discover the peace and tranquility in the lap of luxury.

www.abcbuildcon.in | +91 8470930121

unitech



Well connected to N.H. 8 and the Golf Course Extension Road • Close proximity to the residential, retail and commercial development on Sohna Road & Nirvana Country • World class schools – Shikshantar, The Shri Ram School, DPS, Heritage, Pathways and GD Goenka within 20 minutes driving distance • Leading hospitals – Medicity, Artemis, Max, Fortis, Apollo, Sir Gangaram and Batra Hospital within 20 minutes driving distance







B - 500 sq. yd. duplex
B - 500 sq. yd. simplex
C - 360 sq. yd. duplex
C - 360 sq. yd. simplex
D - 240 sq. yd. duplex
D - 240 sq. yd. simplex
E - 192 sq. yd. duplex
H Plots on hold





Site plan



This is an artist's rendition and may undergo modifications.

420 sq. mts. (502.32 sq. yds.) villas





This is an artist's rendition and may undergo modifications.

300 sq. mts. (358.8 sq. yds.) villas





This is an artist's rendition and may undergo modifications

200 sq. mts. (239.2 sq. yds.) villas





This is an artist's rendition and may undergo modifications.

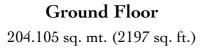
160 sq. mts. (191.36 sq. yds.) villas











First Floor 189.305 sq. mt. (2038 sq. ft.)

www.abcbuildcon.in | +91 8470930121

Туре В 420 *sq. mts. (502.32 sq. yдз.)* дирlex

Super Area = 487.85 sq. mt. (5252 sq. ft.) Terrace = 16.62 sq. mt. (179 sq. ft.)



Second Floor 94.44 sq. mt. (1017 sq. ft.)







Ground Floor 217.55 sq. mt. (2342 sq. ft.)

First Floor 26.58 sq. mt. (286 sq. ft.)

www.abcbuildcon.in |

+91 8470930121

Type B 420 sq. mts. (502.32 sq. yds.) simplex Super Area = 244.13 sq. mt. (2628 sq. ft.)







Ground Floor 165.678 sq. mt. (1783 sq. ft.)

First Floor 143.048 sq. mt. (1540 sq. ft.)

Туре С 300 *sq. mts. (358.8 sq. yдз.)* дирlex

Super Area = 340.165 sq. mt. (3661 sq. ft.) Terrace = 15.88 sq. mt. (171 sq. ft.)



Second Floor 31.439 sq. mt. (338 sq. ft.)





Ground Floor 174.91 sq. mt. (1882 sq. ft.)



First Floor 21.383 sq. mt. (230 sq. ft.)

Type C 300 sq. mts. (358.8 sq. yds.) simplex Super Area = 196.293 sq. mt. (2112 sq. ft.)





Ground Floor 123.79 sq. mt. (1332 sq. ft.)



First Floor 108.83 sq. mt. (1172 sq. ft.)

www.abcbuildcon.in | +91 8470930121

Type D 200 sq. mts. (239.2 sq. yds.) duplex

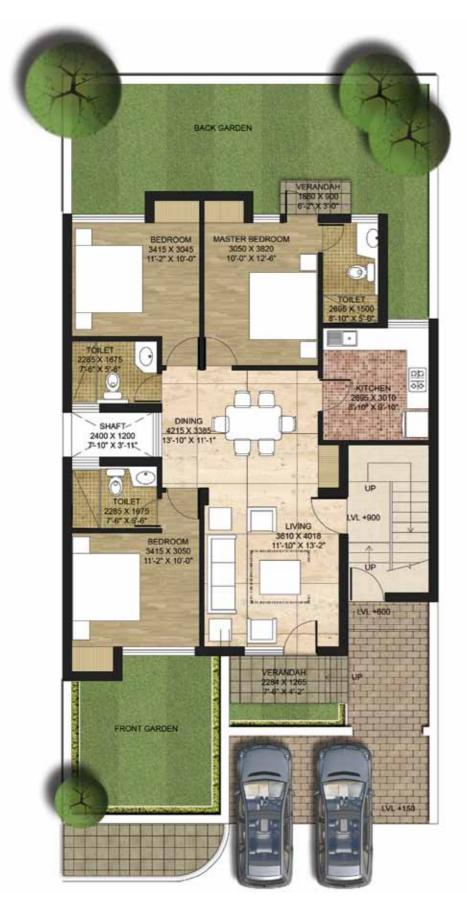
Super Area = 258.09 sq. mt. (2778 sq. ft.) Terrace = 17.78 sq. mt. (191 sq. ft.)



Second Floor 25.47 sq. mt. (274 sq. ft.)







Ground Floor 117.64 sq. mt. (1266 sq. ft.) **First Floor** 23.85 sq. mt. (257 sq. ft.)

www.abcbuildcon.in |

+91 8470930121

Type D 200 sq. mts. (239.2 sq. yds.) simplex Super Area = 141.49 sq. mt. (1523 sq. ft.)





TOILET 130 X 2500 6'-0" X 8'-3" BEDROOM 3160 X 4700 10'-5' X 15'-6' DRESS 3200 X 1270 10'-6" X 4'-2" 115 ASTER BEDROOM 3470 X 5000 11'-5" X 16'-6" TERRACE 5630 X 2360 18-7 X 7-9 Let,

BALCO

4370 X 18

TOILE

2320 X 2500

7-8" X 8-3"

Ground Floor 101.98 sq. mt. (1098 sq. ft.)

First Floor 89.12 sq. mt. (959 sq. ft.)

www.abcbuildcon.in | +91 8470930121

Type E 160 sq. mts. (191.36 sq. yds.) *duplex*

Super Area = 245.86 sq. mt. (2646 sq. ft.) Terrace = 11.22 sq. mt. (121 sq. ft.)



Second Floor 54.76 sq. mt. (589 sq. ft.)

Wall finish	
Internal	Acrylic emulsion on POP base, ceiling in oil bound distemper
External	Texture paint finish & brick cladding
Domestic help room	Oil bound distemper
Flooring	
Living & dining	Imported marble
Bedrooms	Laminated wood flooring
Kitchen & toilets	Porcelain / ceramic tiles
Balconies & terraces	Anti-skid ceramic tiles
Staircase	Green marble
Domestic help room	Ceramic tiles
Kitchen	
Dado	Porcelain / ceramic tiles upto 600 mm above counter and 1400 mm from floor finish on other wal
Fittings	Working platform surface in granite with recessed double bowl stainless steel sink & drainer
Toilets	
Dado	Select porcelain / ceramic tiles upto ceiling
Fixture & Fittings	White sanitary fixtures, single lever CP fittings
Doors & windows	
Main Door	Polished teakwood frame with panelled door shutters
Internal Doors	Seasoned hardwood frame with melamine wenge finished European style moulded shutter
Windows & External Doors	Powder coated / anodized aluminum frame with glazed shutters
Electrical	Copper electrical wiring in concealed conduits; telephone and TV outlets in all bedrooms and the living room; moulded modular plastic switches with protective MCBs, ELCB for additional s
Air-Conditioning	Provision for split airconditioning
Power back-up	100% backup
Elevator	1 exclusive elevator for 500 sq. yd. duplex villa
	www.abcbuildcon.in +91 8470930121



Specifications

lls

safety





Gymnasium

Multipurpose hall for meditation, yoga & gatherings

Swimming Pool

Kids Play Area

Changing Rooms

Pantry

Open Lawn Tennis Court

Open Badminton Court

Half Basketball Court